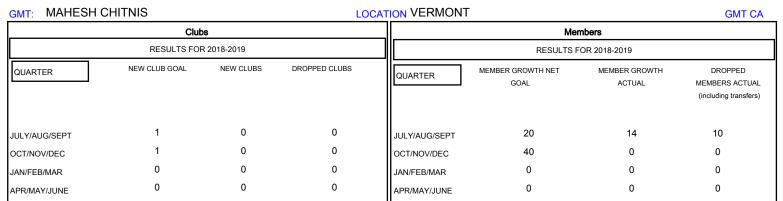
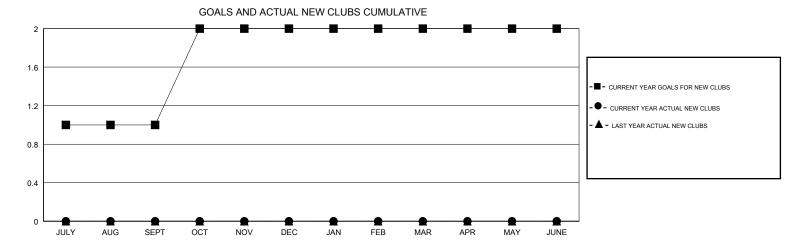


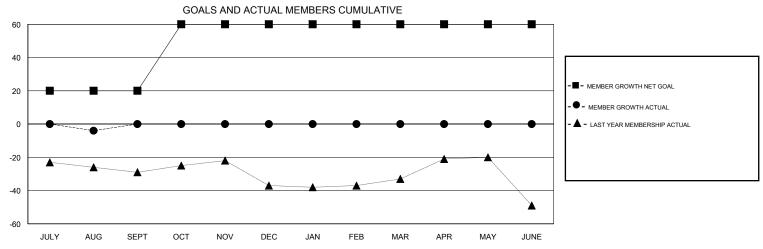
MONTHLY MEMBERSHIP PROGRESS REPORT

District 45

Results as of: 08/31/2018







DROPPED CLUBS: 0 DROPPED MEMBERS		2 CLUBS OF 34 ADDED 1 OR MORE NEW MEMBERS	GENDER DISTRIBUTION MALE 694 (63.55%) FEMALE 398 (36.45%) Women Percentage Fiscal Year Goal: 45%	
DECEASED	3	CLICK HERE FOR CUMULATIVE MEMBERSHIP DATA	TOTAL FAMILY UNIT MEMBERS	224
CLUB CANCELLED	0			115
OTHER	7		FAMILY MEMBERS PAYING HALF DUES	115
TOTAL	10			